

Current Status & Prospects of Nepal Coffee



<u>Presented by</u> DEEPAK KHANAL Acting Executive Director NTCDB khanaldeepak52@yahoo.com

Presentation outline

History

- Current situation
- Production area in map
- Plantation and Production trend
- Trade
- > Opportunity
- Challenges









NEPAL COFFEE

Current status and prospects





Government of Nepal

National Tea & Coffee Development Board



3

History of Coffee in Nepal

- A saint, Hira Giri of Gulmi district bought some seeds from Myanmar and introduced them in Aapchaur of Gulmi in 1938 AD..
- Gradually the plantation of coffee started spreading to adjoining districts viz, Palpa, Syangja, Kaski, Baglung and others.
- Commercial cultivation started since 1990s.





Current situation

• Total plantation area: 2650 ha.

(1.19 million ha. potential)

- Production: 513 MT green bean (demand, reportedly said: 8000 MT)
- **Export:** 84 MT worth Rs 93 million
- Importing countries: Germany, Korea Japan, USA, Netherlands,
- Total no. of coffee growing districts 42
- Total no. of household involved 32581

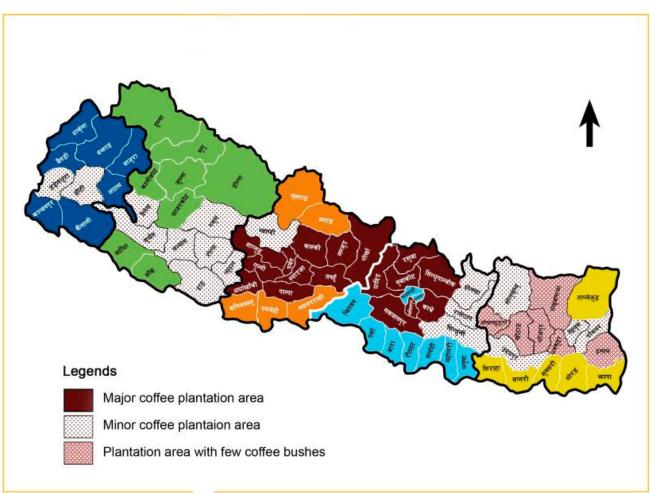
Data source NTCDB (FY 2074/75)



Government of Nepal



Coffee Production Areas



Government of Nepal



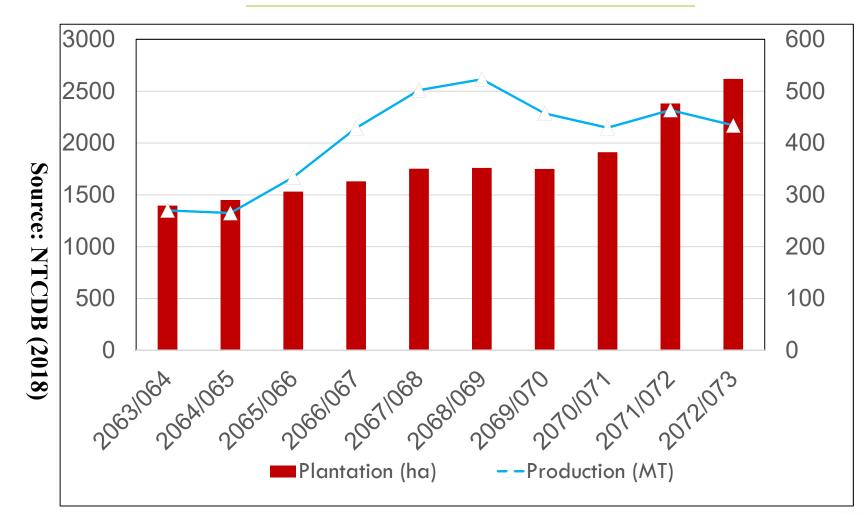


Coffee Plantation and Production

	Fiscal Year	Area (ha)	Production GB (MT)
	2004/05	1078	200
	2005/06	1285	312
	2006/07	1296	270
	2007/08	1450	265
	2008/09	1531	334
	2009/10	1630	419
	2010/11	1752	502
	2011/12	1760	523
	2012/13	1750	457
	2013/14	1911	429
	2014/15	2381	463
	2015/16	2618	434
	2016/17	2646rnment of	Nepal 466
	2017/18 No	ational Te2650Coffee De	evelopment Bo51f3

Source: NTCDB (2018)

Coffee Plantation and Production Trend



Government of Nepal





Coffee trade in Nepal

Fiscal year	Exp	ort	Import	
15		Export Value		Import Value
AD	Export Qty (Kg)	(Rs,000)	Import Qty (Kg)	(Rs,000)
2007/08	58,201	22,175	2,265	334
2008/09	508,592	125,108	63,043	11,651
2009/10	69,044	24,363	62,208	13,861
2010/11	279,762	93,089	31,326	12,513
2011/12	109,442	43,095	28,521	20,907
2012/13	85,858	45,676	51,758	31,727
2013/14	66,187	52,207	64,316	35,921
2014/15	99,594	99,176	108,844	54,748
2015/16	111,168	107,901	105,037	55,541
2016/17	94,604	84,539	99,364	50,402
2017/18	84,219	93,725	163,377	65,892
		99,616 (
2018/19	84,131	99616 milusd)	1,262,409	98,014

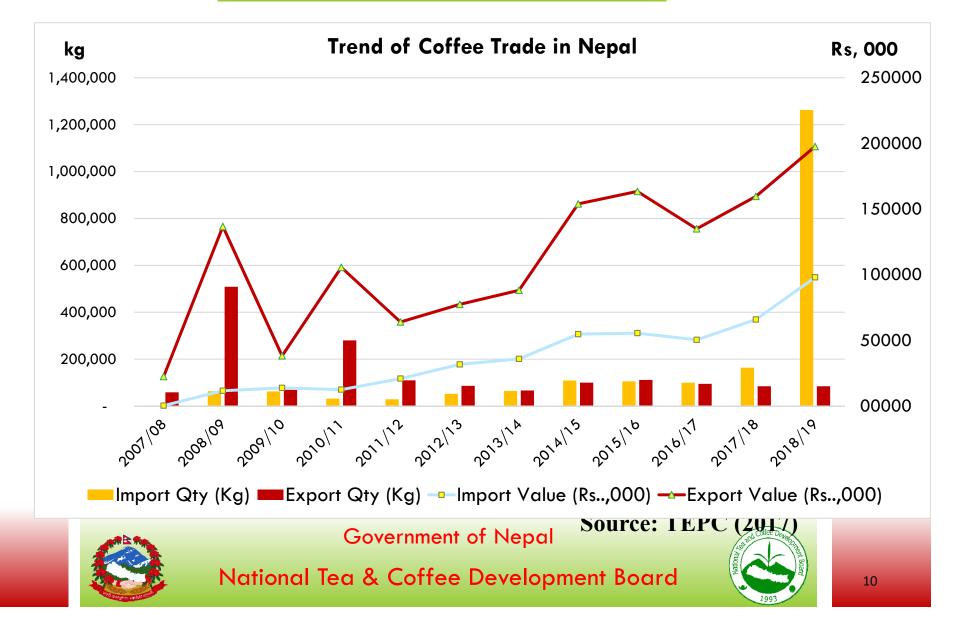
Source: TEPC (2018)



Government of Nepal



Coffee trade in Nepal



Coffee in Nepal: An Opportunity

- Climate and soil condition of Mid-hills of Nepal is suitable for growing Arabica coffee. Coffee in Nepal is 100% Arabica.
- Around 1.19 million ha land potential for coffee production
- Opportunity for production of high grown, organic specialty coffee.
- High international demand.
- Participation of small farmer.



Government of Nepal



Coffee in Nepal: An Opportunity

- Domestic market also expanding.
 ^{contd...}
- Rural employment generation through processing industries.
- Productivity can be increased up to 1500 kg/ha through proper management, adequate shading and manuring practices.
- Can enjoy duty free access for coffee beans under trade preferences for LDCs in all the major coffee importing countries.



Government of Nepal



Coffee in Nepal: Some Challenges

- Sporadic production, resulting uneven quality; high cost; delay in pulping; difficulty in organic certification etc.
- Production volume very low.
- Incidence of disease and pests
- Low productivity
- Nepalese coffee is by default organic but not able to export all the product as organic because of the complicated certification process.
- Very inadequate research backup



Government of Nepal



Thank you





National Tea & Coffee Development Board

Government of Nepal

